Dividend Growth Portfolio (GBP)





Strategy & Objective

The Dividend Growth Portfolio is a diversified portfolio (not a fund) of global equities, which we believe to be well positioned to outperform the wider equity market over the longer term. The portfolio has a bias towards developed market, large capitalisation stocks.

Portfolio Performance (GBP)^{1,2}

		Annualised					
Return (%)	S. Inception	5 Years	3 Years	1 Year	3 Month	1 Month	YTD
Dividend Growth Portfolio	13.4	13.1	10.0	26.1	12.4	-0.7	10.0
MSCI World	13.7	14.7	11.9	21.9	7.7	-1.2	7.0
Relative	-0.3	-1.6	-1.9	4.2	4.7	0.5	3.0

Risk (%)	Largest Drawdown	Volatility (Annualised)
Dividend Growth Portfolio	26.7	13.6
MSCI World	26.2	15.1

Market Commentary

Global equity markets maintained their upward momentum in May for a fourth month in a row as the progress of the ongoing vaccine rollout around the world allowed many economies to steadily reopen. Most major equity indices made gains over the month, with the S&P 500, Euro STOXX 50 and the FTSE 100 up 0.7%, 2.5% and 1.1% respectively. However, markets were constrained by concerns of rising inflation due to increased consumer demand and rising input costs. In the US, the Federal Reserve acknowledged it may need to consider tapering its bond purchases at some point but advised it believes the recent jump in inflation will prove to be transitory. In the UK, Prime Minister Boris Johnson's roadmap for lifting lockdown restrictions progressed to the next stage with the reopening of indoor hospitality. The yields on UK and US 10-year bonds decreased by 5 and 3 basis points respectively. The pound was up 2.8% against the US dollar and 1.1% against the euro.

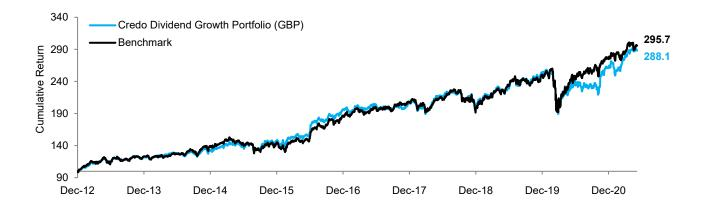
Key Contributors to Return

CME Group's shares increased by 8.3% after a surge in commodity prices brought elevated activity in futures trading. Imperial Brands' shares increased by 7.5% after the company reported solid results for the first half of the year while maintaining guidance, despite one-off headwinds, and increasing the dividend.

Key Detractors from Return

Flutter Entertainment's shares declined by 11.0% after the CEO of FanDuel announced he will step down, with Flutter confirming this will affect the timing of the potential US listing of the business. IG Group's shares declined by 6.5% as the market volatility which drove trading volumes higher has now receded.

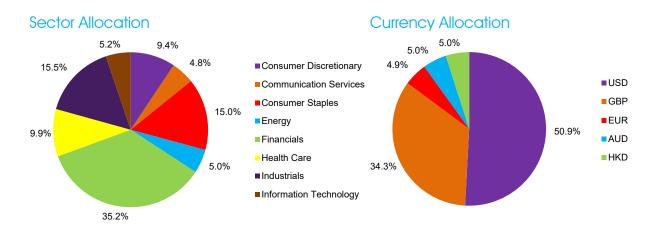
Performance Since Inception (28/12/2012)²





Sample Portfolio Statistics²

	Current Price	Trailing 12 Month P/E	12 Month Forward P/E	Dividend Yield
Diageo plc	3404p	35.1x	26.7x	2.1%
Imperial Brands plc	1600p	6.7x	6.5x	8.6%
Prudential plc	1501p	n/a	13.0x	0.8%
Total Portfolio Average		22.4x	15.7x	2.6%
MSCI World		29.7x	19.6x	1.7%



Investment Philosophy

Credo's investment philosophy is based on the following tenets:

- We believe that wealth is best created and preserved through patient and disciplined investing, with a focus on the long term
- We follow a value-based approach to investing
- · We seek to invest in high quality companies that are attractively priced relative to their future business prospects
- · We believe that the market's short-term focus creates opportunities for those willing to concentrate on underlying business performance
- We view risk as permanent losses of capital and not in terms of short-term volatility

Important Notice

This document has been created for information purposes only and has been compiled from sources believed to be reliable. None of Credo, its directors, officers or employees accepts liability for any loss arising from the use hereof or reliance hereon or for any act or omission by any such person, or makes any representations as to its accuracy and completeness. This document does not constitute an offer or solicitation to invest, it is not advice or a personal recommendation nor does it take into account the particular investment objectives, financial situation or needs of individual clients and if you are interested in any of the information contained herein, it is recommended that you seek advice concerning suitability from your investment advisor. Investors are warned that past performance is not necessarily a guide to future performance, income is not guaranteed, share prices may go up or down and you may not get back the original capital invested. The value of your investment may also rise or fall due to changes in tax rates and rates of exchange if different to the currency in which you measure your wealth. Credo Capital Limited is authorised and regulated by the Financial Conduct Authority in the United Kingdom, FRN 192204; is an Authorised Financial Services Provider in South Africa; FSP No: 9757 and is a member of the London Stock Exchange.

- (1) Performance figures are based on a notional portfolio, denominated in pound sterling, designed to track the holdings of the Credo Dividend Growth Portfolio. Portfolio incorporates all additions and removals, rebalancing all holding to a 5% weighting in the process. Portfolio may not be fully invested at a point in time and therefore can hold a portion of assets in cash, which is assumed to be held in the relevant reporting currency of the portfolio. Portfolio and Benchmark performance is calculated before any fees and includes reinvested dividends net of withholding tax.
- (2) Source: Bloomberg pricing as of 31/05/2021 close. All portfolio performance is calculated using Bloomberg PORT, rounded to 1 decimal place.

Dividend Growth Portfolio (USD)





Strategy & Objective

The Dividend Growth Portfolio is a diversified portfolio (not a fund) of global equities, which we believe to be well positioned to outperform the wider equity market over the longer term. The portfolio has a bias towards developed market, large capitalisation stocks.

Portfolio Performance (USD)^{1,2}

		Annualised					
Return (%)	S. Inception	5 Years	3 Years	1 Year	3 Month	1 Month	YTD
Dividend Growth Portfolio	11.8	12.8	12.5	44.6	14.6	2.0	14.6
MSCI World	12.1	14.2	14.4	40.6	9.7	1.4	11.4
Relative	-0.3	-1.4	-1.9	4.0	4.9	0.6	3.2

Risk (%)	Largest Drawdown	Volatility (Annualised)	
Dividend Growth Portfolio	33.3	13.9	
MSCI World	34.0	14.5	

Market Commentary

Global equity markets maintained their upward momentum in May for a fourth month in a row as the progress of the ongoing vaccine rollout around the world allowed many economies to steadily reopen. Most major equity indices made gains over the month, with the S&P 500, Euro STOXX 50 and the FTSE 100 up 0.7%, 2.5% and 1.1% respectively. However, markets were constrained by concerns of rising inflation due to increased consumer demand and rising input costs. In the US, the Federal Reserve acknowledged it may need to consider tapering its bond purchases at some point but advised it believes the recent jump in inflation will prove to be transitory. In the UK, Prime Minister Boris Johnson's roadmap for lifting lockdown restrictions progressed to the next stage with the reopening of indoor hospitality. The yields on UK and US 10-year bonds decreased by 5 and 3 basis points respectively. The pound was up 2.8% against the US dollar and 1.1% against the euro.

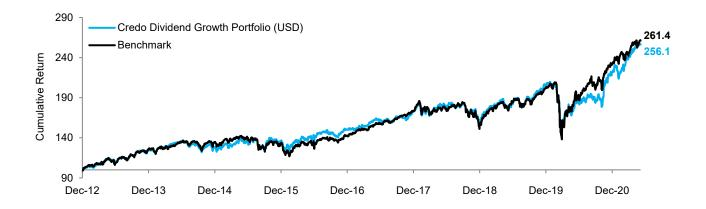
Key Contributors to Return

CME Group's shares increased by 8.3% after a surge in commodity prices brought elevated activity in futures trading. Imperial Brands' shares increased by 7.5% after the company reported solid results for the first half of the year while maintaining guidance, despite one-off headwinds, and increasing the dividend.

Key Detractors from Return

Flutter Entertainment's shares declined by 11.0% after the CEO of FanDuel announced he will step down, with Flutter confirming this will affect the timing of the potential US listing of the business. IG Group's shares declined by 6.5% as the market volatility which drove trading volumes higher has now receded.

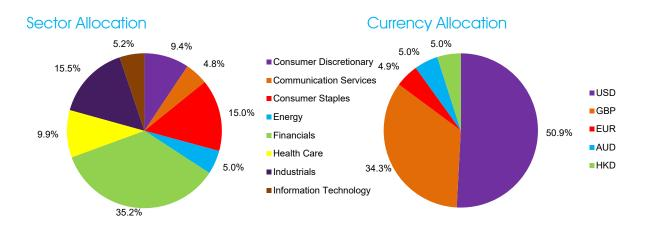
Performance Since Inception (28/12/2012)²





Sample Portfolio Statistics²

	Current Price	Trailing 12 Month P/E	12 Month Forward P/E	Dividend Yield
Diageo plc	3404p	35.1x	26.7x	2.1%
Imperial Brands plc	1600p	6.7x	6.5x	8.6%
Prudential plc	1501p	n/a	13.0x	0.8%
Total Portfolio Average		22.4x	15.7x	2.6%
MSCI World		29.7x	19.6x	1.7%



Investment Philosophy

Credo's investment philosophy is based on the following tenets:

- We believe that wealth is best created and preserved through patient and disciplined investing, with a focus on the long term
- We follow a value-based approach to investing
- We seek to invest in high quality companies that are attractively priced relative to their future business prospects
- We believe that the market's short-term focus creates opportunities for those willing to concentrate on underlying business performance
- We view risk as permanent losses of capital and not in terms of short-term volatility

Important Notice

This document has been created for information purposes only and has been compiled from sources believed to be reliable. None of Credo, its directors, officers or employees accepts liability for any loss arising from the use hereof or reliance hereon or for any act or omission by any such person, or makes any representations as to its accuracy and completeness. This document does not constitute an offer or solicitation to invest, it is not advice or a personal recommendation nor does it take into account the particular investment objectives, financial situation or needs of individual clients and if you are interested in any of the information contained herein, it is recommended that you seek advice concerning suitability from your investment advisor. Investors are warned that past performance is not necessarily a guide to future performance, income is not guaranteed, share prices may go up or down and you may not get back the original capital invested. The value of your investment may also rise or fall due to changes in tax rates and rates of exchange if different to the currency in which you measure your wealth. Credo Capital Limited is authorised and regulated by the Financial Conduct Authority in the United Kingdom, FRN 192204; is an Authorised Financial Services Provider in South Africa; FSP No: 9757 and is a member of the London Stock Exchange.

- (1) Performance figures are based on a notional portfolio, denominated in US dollar, designed to track the holdings of the Credo Dividend Growth Portfolio. Portfolio incorporates all additions and removals, rebalancing all holding to a 5% weighting in the process. Portfolio may not be fully invested at a point in time and therefore can hold a portion of assets in cash, which is assumed to be held in the relevant reporting currency of the portfolio. Portfolio and Benchmark performance is calculated before any fees and includes reinvested dividends net of withholding tax.
- (2) Source: Bloomberg pricing as of 31/05/2021 close. All portfolio performance is calculated using Bloomberg PORT, rounded to 1 decimal place.