Multi-Asset Portfolio Core - 70/30 (GBP)





Strategy & Objective

The Credo Multi-Asset Portfolios provide investors with diversified exposure to global assets through mutual funds and ETFs. The portfolios apply an evidence-based investment philosophy across asset classes with the aim of providing long term exposure to both traditional and alternative assets. The 70/30 portfolio targets a 70% long term allocation to equities and 30% in all other asset classes – the actual portfolio allocation at any point in time will fluctuate to reflect prevailing investment opportunities.

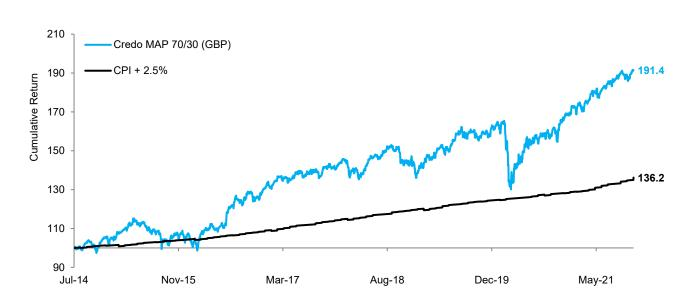
Portfolio Performance (GBP)¹

		Annualised					
Return (%)	S. Inception	5 Years	3 Years	1 Year	3 Month	1 Month	YTD
Multi Asset - 70/30	9.3	8.4	9.7	23.8	3.0	1.8	13.5
CPI + 2.5% ²	4.3	4.8	4.6	6.4	2.4	1.1	5.8
Relative	5.0	3.6	5.1	17.4	0.6	0.7	7.7

Market Commentary

After a poor start to the month, global equity markets gained some momentum through October and finished with healthy gains. The S&P 500 reached an all-time high and was up 7.0% over the month. The Euro STOXX 50 and the FTSE 100 were up 5.2% and 2.2% respectively. Energy prices reached record highs due to supply chain constraints around the world and increased consumer demand. This added to inflationary pressures, although US Treasury Secretary, Janet Yellen, said this is still seen as a temporary result of the supply chain bottlenecks. In fixed income markets, the yields on US, UK and German 10-year bonds increased by 6, 1 and 9 basis points respectively. Brent crude oil increased by 8.0% due to rising global demand being met with tight supply as a result of the global lockdowns. The pound was up 1.5% against the US dollar and down 0.2% against the euro.

Performance Since Inception (01/07/2014)³



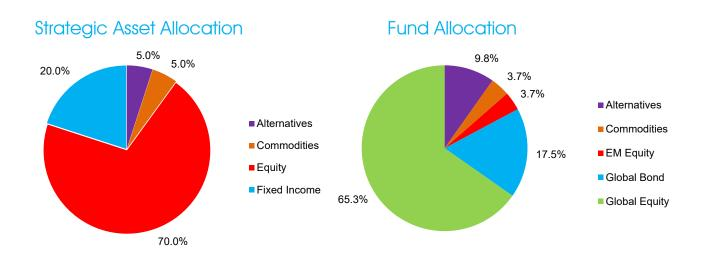
Multi-Asset Portfolio Core – 70/30 (GBP)





Sample Holdings

	TER (%)	Weight (%)
MAN AHL Target Risk	0.95	5.0
Dimensional Global Targeted Value	0.56	7.8
L&G Longer Dated Commodities	0.30	3.5
VanEck Sustainable World Equal Weight	0.20	12.3
iShares Global Agg Bond GBP hedged	0.10	8.4
Total		36.9



Important Notice

This document has been created for information purposes only and has been compiled from sources believed to be reliable. None of Credo, its directors, officers or employees accepts liability for any loss arising from the use hereof or reliance hereon or for any act or omission by any such person, or makes any representations as to its accuracy and completeness. This document does not constitute an offer or solicitation to invest, it is not advice or a personal recommendation nor does it take into account the particular investment objectives, financial situation or needs of individual clients and if you are interested in any of the information contained herein, it is recommended that you seek advice concerning suitability from your investment advisor. Investors are warned that past performance is not necessarily a guide to future performance, income is not guaranteed, share prices may go up or down and you may not get back the original capital invested. The value of your investment may also rise or fall due to changes in tax rates and rates of exchange if different to the currency in which you measure your wealth. Credo Capital Limited is authorised and regulated by the Financial Conduct Authority in the United Kingdom, FRN 192204; is an Authorised Financial Services Provider in South Africa; FSP No: 9757 and is a member of the London Stock Exchange. The Model Portfolio performance has been prepared by Credo – it represents Model Portfolios which are available on the Credo Platform. Please note that the funds, fund share classes and asset allocation may be slightly different on other platforms and therefore actual performance on these platforms may vary from the performance shown.

⁽¹⁾ Performance figures are based on a notional portfolio, denominated in pound sterling, designed to track the holdings of the Credo Multi-Asset 70/30 Portfolio. Portfolio incorporates all additions and removals. Portfolio may not be fully invested at a point in time and therefore can hold a portion of assets in cash. Performance is calculated before any Credo fees (which can vary depending on the level of service) but after all underlying fund costs.

⁽²⁾ CPI measured by CPI including owner occupiers' housing costs, not seasonally adjusted (CPIH).

⁽³⁾ Source: Bloomberg pricing as of 31/10/2021 close. All portfolio performance is calculated using Bloomberg PORT.

Multi-Asset Portfolio Core - 70/30 (USD)





Strategy & Objective

The Credo Multi-Asset Portfolios provide investors with diversified exposure to global assets through mutual funds and ETFs. The portfolios apply an evidence-based investment philosophy across asset classes with the aim of providing long term exposure to both traditional and alternative assets. The 70/30 portfolio targets a 70% long term allocation to equities and 30% in all other asset classes – the actual portfolio allocation at any point in time will fluctuate to reflect prevailing investment opportunities.

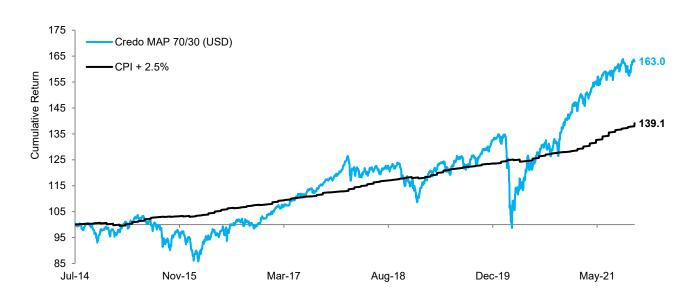
Portfolio Performance (USD)¹

		Annualised					
Return (%)	S. Inception	5 Years	3 Years	1 Year	3 Month	1 Month	YTD
Multi Asset - 70/30	6.9	10.3	11.9	28.9	2.0	2.8	13.9
CPI + 2.5% ²	4.6	5.3	5.6	8.9	1.9	1.0	8.4
Relative	2.3	5.0	6.3	20.0	0.1	1.8	5.5

Market Commentary

After a poor start to the month, global equity markets gained some momentum through October and finished with healthy gains. The S&P 500 reached an all-time high and was up 7.0% over the month. The Euro STOXX 50 and the FTSE 100 were up 5.2% and 2.2% respectively. Energy prices reached record highs due to supply chain constraints around the world and increased consumer demand. This added to inflationary pressures, although US Treasury Secretary, Janet Yellen, said this is still seen as a temporary result of the supply chain bottlenecks. In fixed income markets, the yields on US, UK and German 10-year bonds increased by 6, 1 and 9 basis points respectively. Brent crude oil increased by 8.0% due to rising global demand being met with tight supply as a result of the global lockdowns. The pound was up 1.5% against the US dollar and down 0.2% against the euro.

Performance Since Inception (01/07/2014)³



Multi-Asset Portfolio Core – 70/30 (USD)





Sample Holdings

	TER (%)	Weight (%)
TOBAM MDP World equity	0.81	6.0
Dimensional Global Targeted Value	0.56	7.8
L&G Longer Dated Commodities	0.30	3.5
VanEck Sustainable World Equal Weight	0.20	12.3
iShares Global Agg Bond USD hedged	0.10	8.3
Total		37.8

Strategic Asset Allocation **Fund Allocation** 5.0% 10.0% 5.0% 20.0% 3.7% Alternatives Alternatives Commodities Commodities EM Equity 17.9% Equity Global Bond Fixed Income 64.8% Global Equity

Important Notice

70.0%

This document has been created for information purposes only and has been compiled from sources believed to be reliable. None of Credo, its directors, officers or employees accepts liability for any loss arising from the use hereof or reliance hereon or for any act or omission by any such person, or makes any representations as to its accuracy and completeness. This document does not constitute an offer or solicitation to invest, it is not advice or a personal recommendation nor does it take into account the particular investment objectives, financial situation or needs of individual clients and if you are interested in any of the information contained herein, it is recommended that you seek advice concerning suitability from your investment advisor. Investors are warned that past performance is not necessarily a guide to future performance, income is not guaranteed, share prices may go up or down and you may not get back the original capital invested. The value of your investment may also rise or fall due to changes in tax rates and rates of exchange if different to the currency in which you measure your wealth. Credo Capital Limited is authorised and regulated by the Financial Conduct Authority in the United Kingdom, FRN 192204; is an Authorised Financial Services Provider in South Africa; FSP No: 9757 and is a member of the London Stock Exchange. The Model Portfolio performance has been prepared by Credo – it represents Model Portfolios which are available on the Credo Platform. Please note that the funds, fund share classes and asset allocation may be slightly different on other platforms and therefore actual performance on these platforms may vary from the performance shown.

⁽¹⁾ Performance figures are based on a notional portfolio, denominated in US dollar, designed to track the holdings of the Credo Multi-Asset 70/30 Portfolio. Portfolio incorporates all additions and removals. Portfolio may not be fully invested at a point in time and therefore can hold a portion of assets in cash. Performance is calculated before any Credo fees (which can vary depending on the level of service) but after all underlying fund costs.

⁽²⁾ CPI measured by US CPI Urban Consumers, not seasonally adjusted.

⁽³⁾ Source: Bloomberg pricing as of 31/10/2021 close. All portfolio performance is calculated using Bloomberg PORT.