Multi-Asset Portfolio – 60/40 (GBP) April 2021



Strategy & Objective

The Credo Multi-Asset Portfolios provide investors with diversified exposure to global assets through mutual funds and ETFs. The portfolios apply Credo's value orientated investment philosophy across asset classes with the aim of providing long term exposure to both traditional and alternative assets. The 60/40 portfolio has a strategic asset allocation consisting of 60% in equities and 40% in all other asset classes – the actual portfolio allocation at any point in time will reflect tactical positioning based on prevailing investment opportunities.

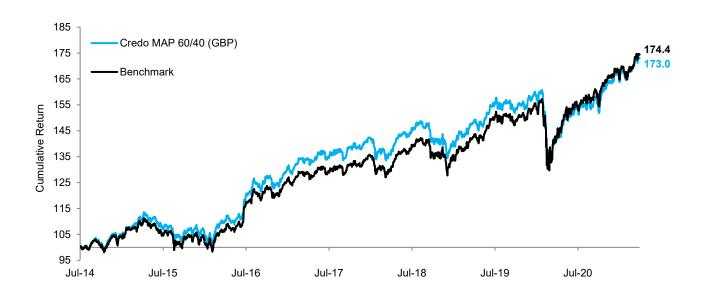
Portfolio Performance (GBP)¹

		Annualised					
Return (%)	S. Inception	5 Years	3 Years	1 Year	3 Month	1 Month	YTD
Multi Asset - 60/40	8.4	9.5	7.5	20.2	5.6	2.3	5.6
Benchmark ²	8.5	10.2	9.5	21.0	5.9	3.0	5.1
Relative	-0.1	-0.7	-2.0	-0.8	-0.3	-0.7	0.5

Market Commentary

Global equity markets continued to perform strongly in April supported by the gradual re-opening of many economies around the world and the continued progress in both the UK and the US with their vaccine programmes. Most major equity indices made gains over the month, with the S&P 500, Euro STOXX 50 and the FTSE 100 up 5.3%, 1.9% and 4.1% respectively. In the US, President Joe Biden outlined plans for two further stimulus packages: the \$2.3 trillion "American Jobs Plan" and the \$1.8 trillion "American Families Plan", as well as extending many tax credits from the original "Rescue Plan". The yield on US 10-year bonds decreased by 11 basis points, while the yield on UK 10-year bonds was flat. The pound was down 0.3% against the US dollar and down 2.2% against the euro.

Performance Since Inception (01/07/2014)³



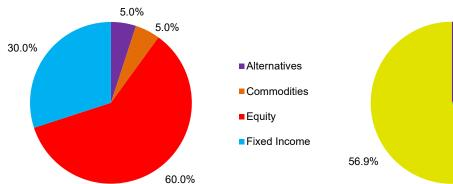


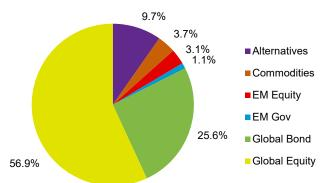
Sample Holdings

	TER (%)	Weight (%)
TOBAM MDP World equity	0.80	4.8
Dimensional Global Targeted Value	0.56	7.5
L&G Longer Dated Commodities	0.30	3.7
VanEck Global Equal Weight	0.20	10.6
iShares Global Agg Bond GBP hedged	0.10	13.6
Total		40.2

Strategic Asset Allocation

Fund Allocation





Important Notice

This document has been created for information purposes only and has been compiled from sources believed to be reliable. None of Credo, its directors, officers or employees accepts liability for any loss arising from the use hereof or reliance hereon or for any act or omission by any such person, or makes any representations as to its accuracy and completeness. This document does not constitute an offer or solicitation to invest, it is not advice or a personal recommendation nor does it take into account the particular investment objectives, financial situation or needs of individual clients and if you are interested in any of the information contained herein, it is recommended that you seek advice concerning suitability from your investment advisor. Investors are warned that past performance is not necessarily a guide to future performance, income is not guaranteed, share prices may go up or down and you may not get back the original capital invested. The value of your investment may also rise or fall due to changes in tax rates and rates of exchange if different to the currency in which you measure your wealth. Credo Capital Limited is authorised and regulated by the Financial Conduct Authority in the United Kingdom, FRN 192204; is an Authorised Financial Services Provider in South Africa; FSP No: 9757 and is a member of the London Stock Exchange. The Model Portfolio performance has been prepared by Credo – it represents Model Portfolios which are available on the Credo Platform. Please note that the funds, fund share classes and asset allocation may be slightly different on other platforms and therefore actual performance on these platforms may vary from the performance shown.

⁽¹⁾ Performance figures are based on a notional portfolio, denominated in pound sterling, designed to track the holdings of the Credo Multi-Asset 60/40 Portfolio. Portfolio incorporates all additions and removals. Portfolio may not be fully invested at a point in time and therefore can hold a portion of assets in cash. Performance is calculated before any Credo fees (which can vary depending on the level of service) but after all underlying fund costs.

⁽²⁾ Benchmark comprised of 60% Morningstar Developed Markets NTR, 30% Bloomberg Barclays Global-Aggregate GBP Hedged, 5% Bloomberg Commodities TR, 5% GBP Cash.

⁽³⁾ Source: Bloomberg pricing as of 30/04/2021 close. All portfolio performance is calculated using Bloomberg PORT.

Multi-Asset Portfolio – 60/40 (USD)





Strategy & Objective

The Credo Multi-Asset Portfolios provide investors with diversified exposure to global assets through mutual funds and ETFs. The portfolios apply Credo's value orientated investment philosophy across asset classes with the aim of providing long term exposure to both traditional and alternative assets. The 60/40 portfolio has a strategic asset allocation consisting of 60% in equities and 40% in all other asset classes – the actual portfolio allocation at any point in time will reflect tactical positioning based on prevailing investment opportunities.

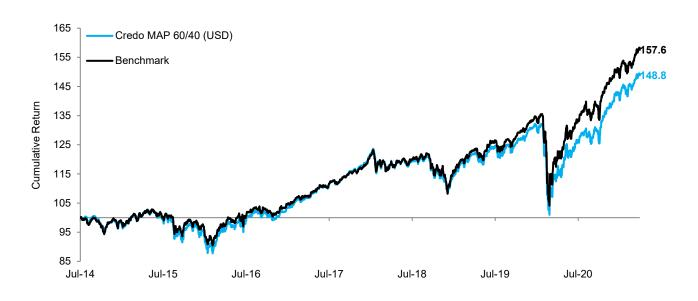
Portfolio Performance (USD)¹

		Annualised					
Return (%)	S. Inception	5 Years	3 Years	1 Year	3 Month	1 Month	YTD
Multi Asset - 60/40	6.0	8.8	8.0	27.1	6.1	2.5	6.4
Benchmark ²	6.9	9.6	10.2	28.8	6.5	3.2	6.0
Relative	-0.9	-0.8	-2.2	-1.7	-0.4	-0.7	0.4

Market Commentary

Global equity markets continued to perform strongly in April supported by the gradual re-opening of many economies around the world and the continued progress in both the UK and the US with their vaccine programmes. Most major equity indices made gains over the month, with the S&P 500, Euro STOXX 50 and the FTSE 100 up 5.3%, 1.9% and 4.1% respectively. In the US, President Joe Biden outlined plans for two further stimulus packages: the \$2.3 trillion "American Jobs Plan" and the \$1.8 trillion "American Families Plan", as well as extending many tax credits from the original "Rescue Plan". The yield on US 10-year bonds decreased by 11 basis points, while the yield on UK 10-year bonds was flat. The pound was down 0.3% against the US dollar and down 2.2% against the euro.

Performance Since Inception (01/07/2014)³



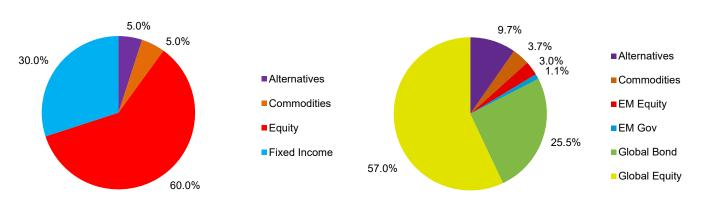


Sample Holdings

	TER (%)	Weight (%)
TOBAM MDP World equity	0.81	4.8
Dimensional Global Targeted Value	0.56	7.6
L&G Longer Dated Commodities	0.30	3.7
VanEck Global Equal Weight	0.20	10.6
iShares Global Agg Bond USD hedged	0.10	13.6
Total		40.2

Strategic Asset Allocation

Fund Allocation



Important Notice

This document has been created for information purposes only and has been compiled from sources believed to be reliable. None of Credo, its directors, officers or employees accepts liability for any loss arising from the use hereof or reliance hereon or for any act or omission by any such person, or makes any representations as to its accuracy and completeness. This document does not constitute an offer or solicitation to invest, it is not advice or a personal recommendation nor does it take into account the particular investment objectives, financial situation or needs of individual clients and if you are interested in any of the information contained herein, it is recommended that you seek advice concerning suitability from your investment advisor. Investors are warned that past performance is not necessarily a guide to future performance, income is not guaranteed, share prices may go up or down and you may not get back the original capital invested. The value of your investment may also rise or fall due to changes in tax rates and rates of exchange if different to the currency in which you measure your wealth. Credo Capital Limited is authorised and regulated by the Financial Conduct Authority in the United Kingdom, FRN 192204; is an Authorised Financial Services Provider in South Africa; FSP No: 9757 and is a member of the London Stock Exchange. The Model Portfolio performance has been prepared by Credo – it represents Model Portfolios which are available on the Credo Platform. Please note that the funds, fund share classes and asset allocation may be slightly different on other platforms and therefore actual performance on these platforms may vary from the performance shown.

⁽¹⁾ Performance figures are based on a notional portfolio, denominated in US dollar, designed to track the holdings of the Credo Multi-Asset 60/40 Portfolio. Portfolio incorporates all additions and removals. Portfolio may not be fully invested at a point in time and therefore can hold a portion of assets in cash. Performance is calculated before any Credo fees (which can vary depending on the level of service) but after all underlying fund costs.

⁽²⁾ Benchmark comprised of 60% Morningstar Developed Markets NTR, 30% Bloomberg Barclays Global-Aggregate USD Hedged, 5% Bloomberg Commodities TR, 5% USD Cash.

⁽³⁾ Source: Bloomberg pricing as of 30/04/2021 close. All portfolio performance is calculated using Bloomberg PORT.