# Multi-Asset Portfolio Core - 100 (GBP)

June 2024



## STRATEGY & OBJECTIVE

The Credo Multi-Asset Portfolios provide investors with diversified exposure to global assets through mutual funds and ETFs. The portfolios apply an evidence-based investment philosophy across asset classes with the aim of providing long term exposure to both traditional and alternative assets. The 100 portfolio targets a 100% long term allocation to equities – the actual portfolio allocation at any point in time will fluctuate to reflect prevailing investment opportunities.

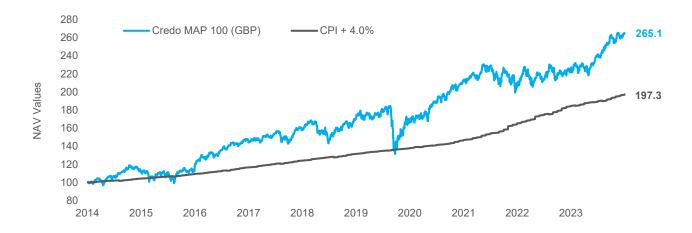
# PORTFOLIO PERFORMANCE (GBP)1

		Annualised					
Return (%)	S. Inception	5 Years	3 Years	1 Year	3 Months	1 Month	YTD
Multi Asset - 100	10.2	9.3	7.7	17.3	1.0	2.3	9.9
CPI + 4.0%	7.0	8.4	10.3	6.9	2.1	0.5	3.9
Relative	3.2	0.8	-2.6	10.4	-1.1	1.7	5.9

## **MARKET COMMENTARY**

Following a strong May, global equity markets saw mixed returns in June. In the US, the DJIA, S&P 500 and NASDAQ all recorded positive returns of 1.2%, 3.6% and 6.0% respectively and measured in their local currencies. This was driven by a strong earnings season for US technology companies. Whereas in Europe, financial markets responded negatively to the announcement of a snap election in France by French President Emmanel Macron. The Euro STOXX 50, CAC 40 and FTSE 100 all recorded negative returns of -1.7%, -6.2% and -1.0% respectively and measured in their local currencies. In fixed income markets, yields on US, UK and German 10-year bonds declined by 10.2, 14.6 and 16.4 basis points. The European Central Bank (ECB) became the latest developed market central bank to cut interest rates and the Bank of England (BoE) and Federal Reserve (Fed) are both expected to cut rates by the end of the year. The pound was down 0.8% and 1.2% against the US dollar and euro, respectively.

## PERFORMANCE SINCE INCEPTION3



# **RECOGNITION**









## **SAMPLE HOLDINGS**

	TER (%)	Weight (%)
AQR Sustainable Delphi Global Equity	0.42	20.7
Dimensional Global Targeted Value	0.44	11.1
iShares Edge MSCI World Size	0.30	21.5
Invesco FTSE RAFI Emerging Market	0.49	5.10
SPDR MSCI World	0.12	35.0
Total		93.4

# STRATEGIC ASSET ALLOCATION (%) FUND ALLOCATION (%) 5.0 Global Equity EM Equity

# **IMPORTANT NOTICE**

100.0

This document has been created for information purposes only and has been compiled from sources believed to be reliable. None of Credo, its directors, officers or employees accepts liability for any loss arising from the use hereof or reliance hereon or for any act or omission by any such person, or makes any representations as to its accuracy and completeness. This document does not constitute an offer or solicitation to invest, it is not advice or a personal recommendation nor does it take into account the particular investment objectives, financial situation or needs of individual clients and if you are interested in any of the information contained herein, it is recommended that you seek advice concerning suitability from your investment advisor. Investors are warned that past performance is not necessarily a guide to future performance, income is not guaranteed, share prices may go up or down and you may not get back the original capital invested. The value of your investment may also rise or fall due to changes in tax rates and rates of exchange if different to the currency in which you measure your wealth. Credo Capital Limited is authorised and regulated by the Financial Conduct Authority in the United Kingdom, FRN 192204; is an Authorised Financial Services Provider in South Africa; FSP No: 9757 and is a member of the London Stock Exchange. The Model Portfolio performance has been prepared by Credo – it represents Model Portfolios which are available on the Credo Platform. Please note that the funds, fund share classes and asset allocation may be slightly different on other platforms and therefore actual performance on these platforms may vary from the performance shown.

95.0

<sup>(1)</sup> Performance figures are based on a notional portfolio, denominated in pound sterling, designed to track the holdings of the Credo Multi-Asset 100 Portfolio. Portfolio incorporates all additions and removals. Portfolio may not be fully invested at a point in time and therefore can hold a portion of assets in cash. Performance is calculated before any Credo fees (which can vary depending on the level of service) but after all underlying fund costs. Inception date: 01/07/2014.

<sup>(2)</sup> CPI measured by CPI including owner occupiers' housing costs, not seasonally adjusted (CPIH).

<sup>(3)</sup> Source: Bloomberg pricing as of 30/06/2024 close. All portfolio performance is calculated using Bloomberg PORT.

# Multi-Asset Portfolio Core – 100 (USD)





## STRATEGY & OBJECTIVE

The Credo Multi-Asset Portfolios provide investors with diversified exposure to global assets through mutual funds and ETFs. The portfolios apply an evidence-based investment philosophy across asset classes with the aim of providing long term exposure to both traditional and alternative assets. The 100 portfolio targets a 100% long term allocation to equities – the actual portfolio allocation at any point in time will fluctuate to reflect prevailing investment opportunities.

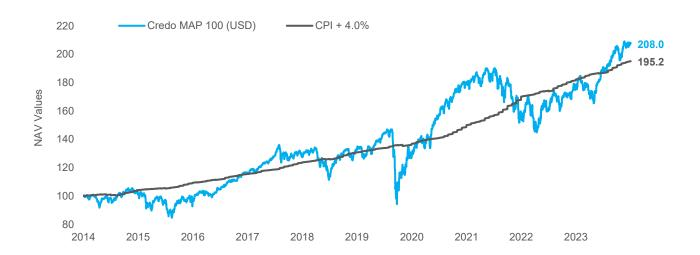
# PORTFOLIO PERFORMANCE (USD)1

		Annualised					
Return (%)	S. Inception	5 Years	3 Years	1 Year	3 Months	1 Month	YTD
Multi Asset - 100	7.6	9.4	5.1	16.6	1.0	1.5	9.0
CPI + 4.0%	6.9	8.3	9.2	7.1	1.6	0.4	4.4
Relative	0.7	1.1	-4.1	9.5	-0.5	1.2	4.6

#### MARKET COMMENTARY

Following a strong May, global equity markets saw mixed returns in June. In the US, the DJIA, S&P 500 and NASDAQ all recorded positive returns of 1.2%, 3.6% and 6.0% respectively and measured in their local currencies. This was driven by a strong earnings season for US technology companies. Whereas in Europe, financial markets responded negatively to the announcement of a snap election in France by French President Emmanel Macron. The Euro STOXX 50, CAC 40 and FTSE 100 all recorded negative returns of -1.7%, -6.2% and -1.0% respectively and measured in their local currencies. In fixed income markets, yields on US, UK and German 10-year bonds declined by 10.2, 14.6 and 16.4 basis points. The European Central Bank (ECB) became the latest developed market central bank to cut interest rates and the Bank of England (BoE) and Federal Reserve (Fed) are both expected to cut rates by the end of the year. The pound was down 0.8% and 1.2% against the US dollar and euro, respectively.

## PERFORMANCE SINCE INCEPTION3



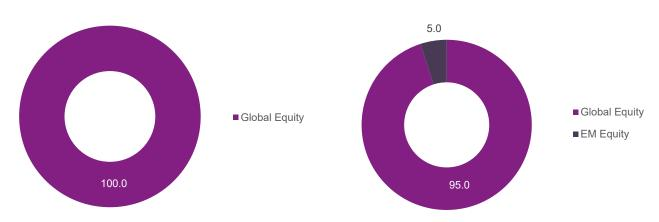


## **SAMPLE HOLDINGS**

	TER (%)	Weight (%)
AQR Sustainable Delphi Global Equity	0.42	20.7
Dimensional Global Targeted Value	0.44	11.1
iShares Edge MSCI World Size	0.30	21.5
Invesco FTSE RAFI Emerging Market	0.49	5.10
SPDR MSCI World	0.12	35.0
Total		93.4

# STRATEGIC ASSET ALLOCATION (%)

# **FUND ALLOCATION (%)**



## **IMPORTANT NOTICE**

This document has been created for information purposes only and has been compiled from sources believed to be reliable. None of Credo, its directors, officers or employees accepts liability for any loss arising from the use hereof or reliance hereon or for any act or omission by any such person, or makes any representations as to its accuracy and completeness. This document does not constitute an offer or solicitation to invest, it is not advice or a personal recommendation nor does it take into account the particular investment objectives, financial situation or needs of individual clients and if you are interested in any of the information contained herein, it is recommended that you seek advice concerning suitability from your investment advisor. Investors are warned that past performance is not necessarily a guide to future performance, income is not guaranteed, share prices may go up or down and you may not get back the original capital invested. The value of your investment may also rise or fall due to changes in tax rates and rates of exchange if different to the currency in which you measure your wealth. Credo Capital Limited is authorised and regulated by the Financial Conduct Authority in the United Kingdom, FRN 192204; is an Authorised Financial Services Provider in South Africa; FSP No: 9757 and is a member of the London Stock Exchange. The Model Portfolio performance has been prepared by Credo – it represents Model Portfolios which are available on the Credo Platform. Please note that the funds, fund share classes and asset allocation may be slightly different on other platforms and therefore actual performance on these platforms may vary from the performance shown.

<sup>(1)</sup> Performance figures are based on a notional portfolio, denominated in US dollar, designed to track the holdings of the Credo Multi-Asset 100 Portfolio. Portfolio incorporates all additions and removals. Portfolio may not be fully invested at a point in time and therefore can hold a portion of assets in cash. Performance is calculated before any Credo fees (which can vary depending on the level of service) but after all underlying fund costs. Inception date: 01/07/2014.

<sup>(2)</sup> CPI measured by CPI including owner occupiers' housing costs, not seasonally adjusted (CPIH).

<sup>(3)</sup> Source: Bloomberg pricing as of 30/06/2024 close. All portfolio performance is calculated using Bloomberg PORT.